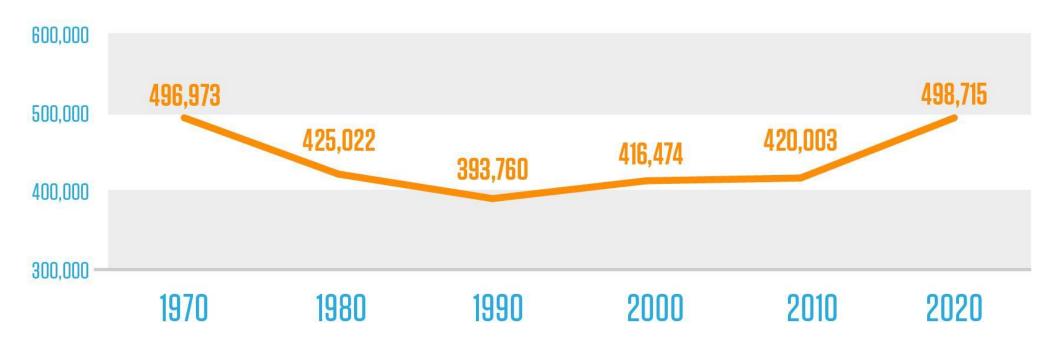
FAITH-BASED DEVELOPMENT INITIATIVE: TECHNICAL **WORKSHOP #1**



ATLANTA POPULATION GROWTH

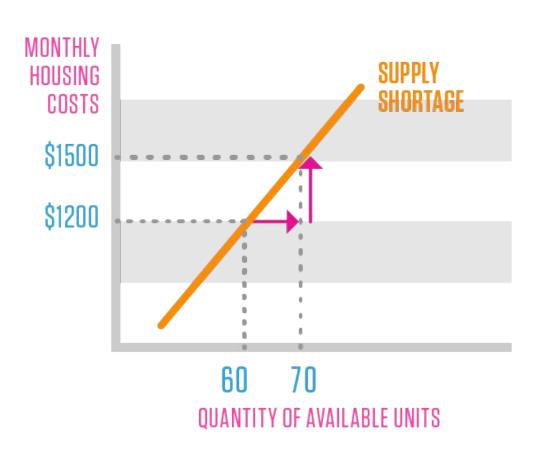


800,000

PROJECTED 2050 POPULATION

ATLANTA REGIONAL COMMISSION PROJECTION

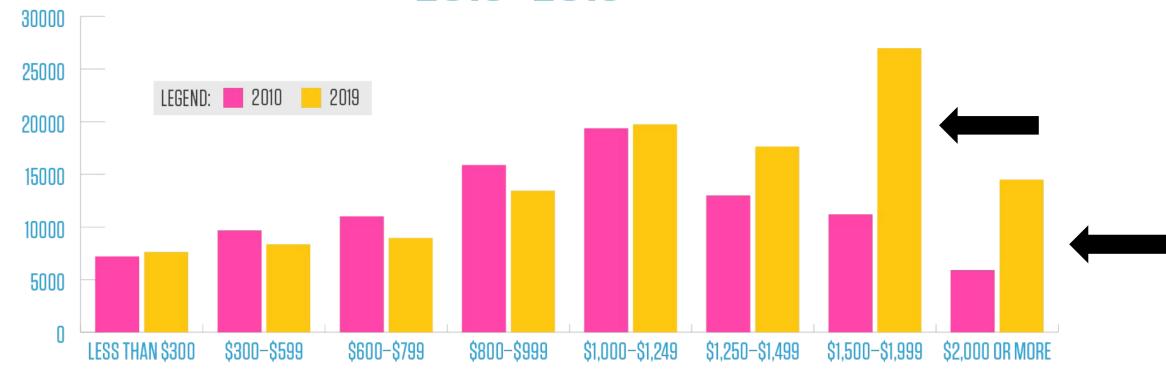
HOUSING SUPPLY INELASTIC SUPPLY VS. ELASTIC SUPPLY



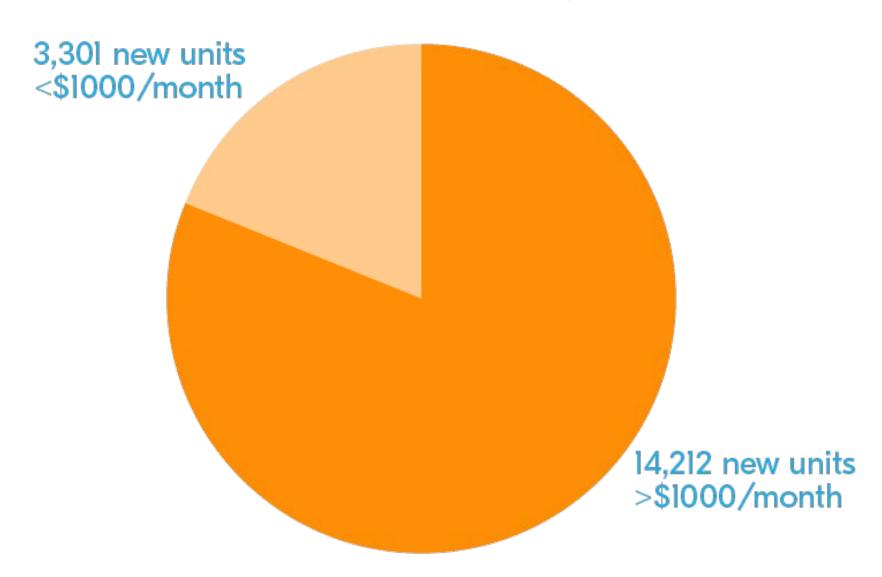


IN THE LAST DECADE ATLANTA'S MEDIAN HOME SALE PRICE HAS RISEN OVER 50% FROM ~\$196,000 TO ~\$296,000.

RENTAL UNITS BY COST 2010-2019



NEW HOUSING UNITS IN ATLANTA, 2010-2018



OF ALL ATLANTA RENTERS SPENT MORE THAN 30% OF THEIR INCOME ON RENT IN 2018.

//

Households earning under \$45k/yr need housing options that cost \$1000/month or less to avoid being cost-burdened. In Atlanta, 4 in 10 households earn less than \$45k/yr.

Economics

Atlanta Ranks Worst in Income Inequality in the U.S.

By Sarah Foster and Wei Lu
October 10, 2018, 6:00 AM EDT Updated on October 10, 2018, 9:58 AM EDT

- Irvine, California, improved the most among ranked metro areas
- ▶ Income inequality worsened the most in St. Petersburg, Florida







Housing affordability can take many forms









Together we can get to 20,000 units

- Our goal: 20k affordable housing units over the next 8 years
- We are calling on the faith community to help us build 10% of the units
- We have an army of housing partners ready and eager to work alongside the faith community
- Working to align public, private, and non-profit funds to provide critical financing
- The City's housing team will provide ongoing education + technical support

